
HOW TO FIT END PANELS

Assembly Instructions

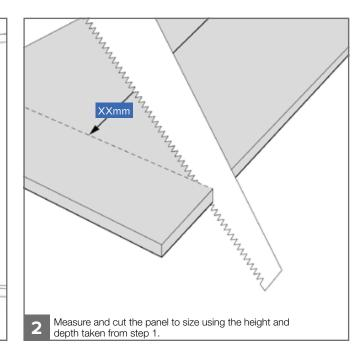
TOOLS REQUIRED:

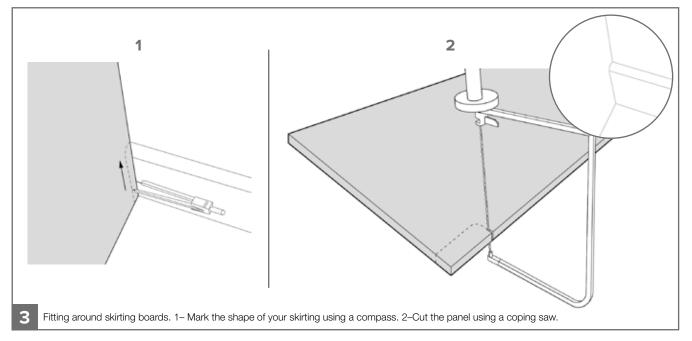


- Please check your opening for any hidden electrical wires and water pipes before / screwing.
 - Screws not supplied. Use suitable screws and plugs.

SCREWF *IX wardrobes.com*

W – Measure where the end panel needs to go.
H – Measure the height at both the front and back of the opening.
D – Measure the depth at both the top and bottom.





Page 1 of 2 Call: 0800 048 2370 SF_INSTRUC_END_06.2016

